

# **TIGER LOGISTICS (INDIA) LTD**

Investor Presentation November 2016



## Safe Harbor



This presentation and the accompanying slides (the "**Presentation**"), which have been prepared by Tiger Logistics(India) Limited (the "Company"), have been prepared solely for information purposes and do not constitute any offer, recommendation or invitation to purchase or subscribe for any securities, and shall not form the basis or be relied on in connection with any contract or binding commitment whatsoever. No offering of securities of the Company will be made except by means of a statutory offering document containing detailed information about the Company.

This Presentation has been prepared by the Company based on information and data which the Company considers reliable, but the Company makes no representation or warranty, express or implied, whatsoever, and no reliance shall be placed on, the truth, accuracy, completeness, fairness and reasonableness of the contents of this Presentation. This Presentation may not be all inclusive and may not contain all of the information that you may consider material. Any liability in respect of the contents of, or any omission from, this Presentation is expressly excluded.

Certain matters discussed in this Presentation may contain statements regarding the Company's market opportunity and business prospects that are individually and collectively forward-looking statements. Such forward-looking statements are not guarantees of future performance and are subject to known and unknown risks, uncertainties and assumptions that are difficult to predict. These risks and uncertainties include, but are not limited to, the performance of the Indian economy and of the economies of various international markets, the performance of the industry in India and world-wide, competition, the company's ability to successfully implement its strategy, the Company's future levels of growth and expansion, technological implementation, changes and advancements, changes in revenue, income or cash flows, the Company's market preferences and its exposure to market risks, as well as other risks. The Company's actual results, levels of activity, performance or achievements could differ materially and adversely from results expressed in or implied by this Presentation. The Company assumes no obligation to update any forward-looking information contained in this Presentation. Any forward-looking statements and projections made by third parties included in this Presentation are not adopted by the Company and the Company is not responsible for such third party statements and projections.





# **Company Overview**

## **Tiger Logistics - An Introduction**

### **TIGER LOGISTICS is a Multi-Vertical Global Logistics Solution Provider**

### **Established in 2000**

Started in 2000 with the vision to become a **one stop solution** provider to all things 'Logistics'

### **Multi Vertical**

Tiger Logistics is one of the few logistics companies with experience of dealing with multiple industries

### Solution Provider

We carve out tailored solutions

based on customers needs and manage their end to end logistics requirement

# True to our Philosophy

Providing Cost Effective, Error free, efficient & timely services to our clients

### Partnership Oriented

We adopt an Asset light Business Model through Partnerships with Leading Carriers associated by a dedicated team of inhouse industry specialists

# Capitalizing on our Strengths...




### Strong Execution

Our strong on ground force constantly thrives for efficiency in execution

### PAN India Presence

Our strong network of agents and affiliates helps in swift & quick movement of goods

#### Varied product mix We have hedged the risk of downturn in economy by having varied product mix



### One Stop Solution

Having a large gamut of services makes us a complete logistic solution provider

### Asset Light Model Our Asset Light Business model results in Higher ROCE & ROE

#### Low Leverage

Through Optimum fund Utilization we have been a low leverage company

### Strong IT backup

We have built strong IT infrastructure in our Systems to compliment our operational excellence

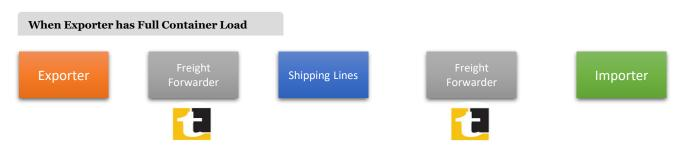
# ...with a Global Presence





# Leading FCL Player in India





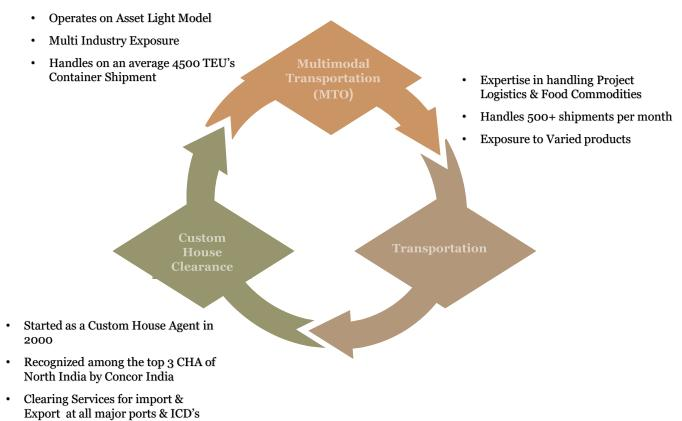
Our Association with multiple corporates across varied industries helps us to source Full Container Loads

# When Exporter has Less than Container Load Exporter LCL Freight Forwarder Shipping Lines Freight Forwarder LCL Importer

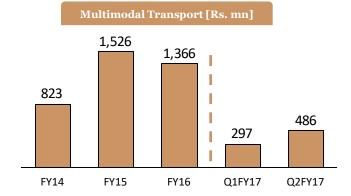
Our Strong Network of LCL's provide us continuous business opportunities thus strengthening our position as a leading FCL player in India

## Multi Segment Experience...

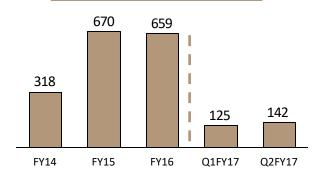




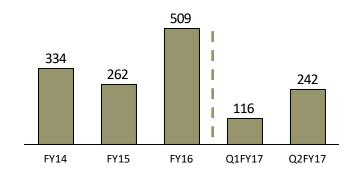
# ...with growing prospects in all segments...



Transportation [Rs. mn]



CHA [Rs. Mn]



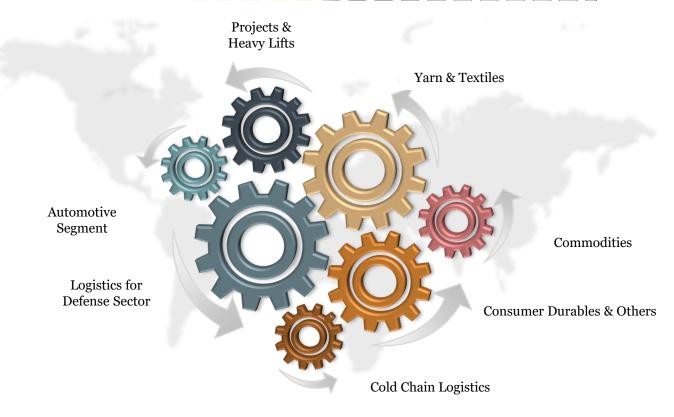
## ...servicing multiple clients...





## ...across varied sectors...



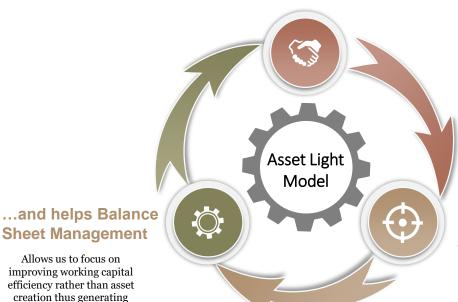


## ...thus diversifying risk profile 11

## Asset Light Model –Our USP

superior returns



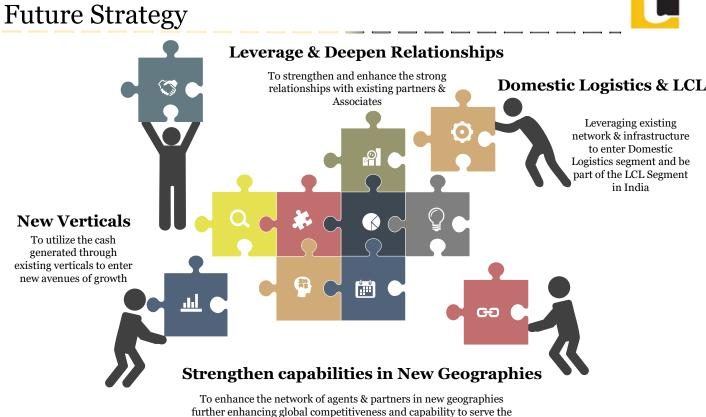


# Partnership based approach...

Leveraging on the strengths and fleets of partners without reorienting the wheel to create large Asset base

# ...allows us greater flexibility to expand portfolio

Asset light model encourages us to enhance our services and solutions portfolio which in turn increases value proposition for the customer

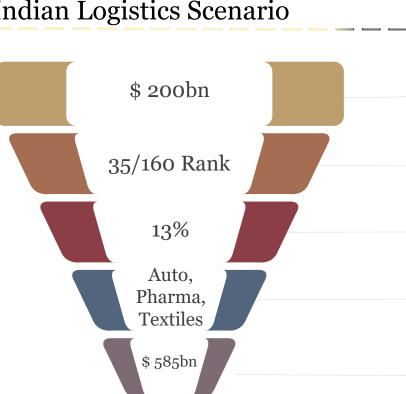






# **Industry Snapshot**

# **Indian Logistics Scenario**



### Size of Logistics Sector

Logistics Industry is poised to grow to 200bn by 2020

### Logistics Performance Index

India ranked 35 in Global LPI jumping 19 places from 2014.LPI is a barometer for gauging trade logistics performance

### Logistics cost as % of GDP

Total Logistics cost is 13% of GDP. Comparative figures for China is 18% while for USA is 8.5%

## Industries driving growth

Uptick in demand is driven by Automobiles, Pharmaceutical, Textiles & Cement Industry

### Government's Investment

Government has proposed to invest USD 585bn to improve Logistics sector including Road, Rail, Air & Sea Ports

# Demand Drivers



### Manufacturing Demand

- 1 Trillion US\$ Size of Manufacturing sector by 2025
- 25% Contribution to GDP by 2025 from 16% currently

### Agriculture Demand

- Second largest producer of vegetables and fruits
- Shortage of Infrastructure to store agricultural produce



### **Consumption Demand**

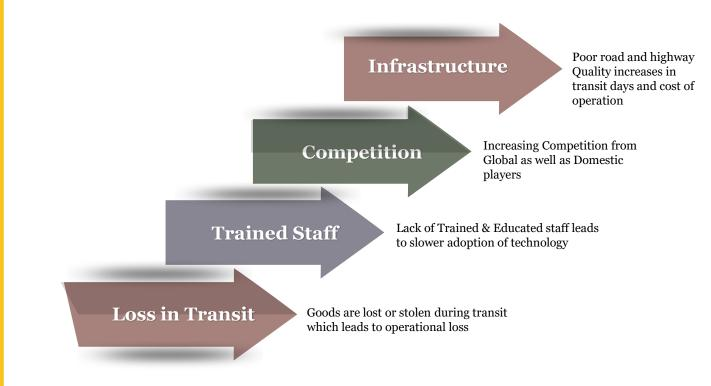
- Increase in Consumption at 6.7% during 2015-20
- Consumer spending will more than double by 2025
- 5<sup>th</sup> Largest Consumer Country by 2025

### EXIM Demand

- Global demand of Made in India goods increasing
- Better Port Infrastructure to help EXIM propel further

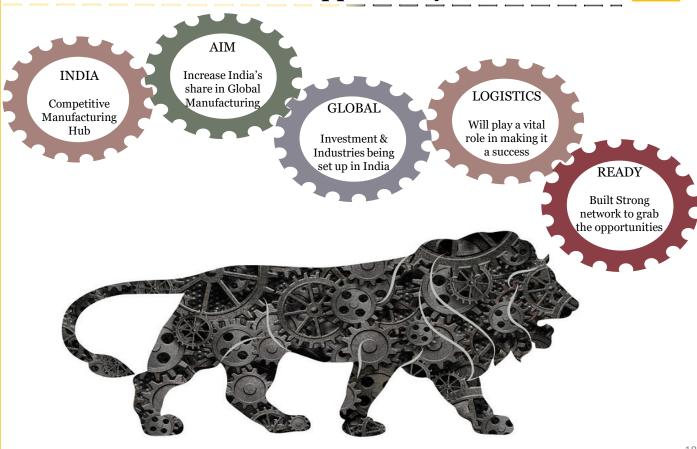
# Challenges





Source - Industry Reports

# Make in India – Growth Opportunity



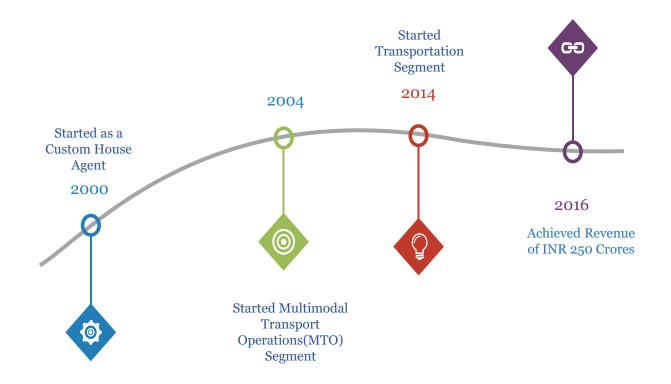




## The Journey so far...

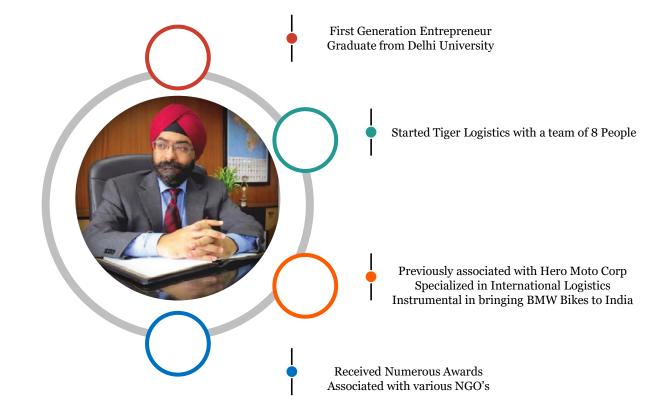
## Milestones





## **Strong Promoter Prowess**





## **Recognition & Awards**





Recipient of "India's Greatest Brands & Leaders 2015-16 – PRIDE OF THE NATION" (Logistics sector) by PWC India, and chosen by Consumers & Industry





Recognized among the top 3 Custom House Agents (CHA) of North India, by Container Corporation of India (CONCOR India)

Awarded "World's Greatest Brand & Leader of Asia & GCC in Logistics sector" by PWC India

## Accreditations & Affiliations























## Financial & Operational Overview

## Q2/H1 FY17 Income Statement



Rs. Millions	Q2FY17	H1FY17	H1FY16	ΥοΥ
Revenue	870	1,406	1,216	15.6%
Operating Expenses	763	1,228	1,076	
Employee Expenses	36	67	48	
Other Expenses	19	30	26	
EBITDA	53	80	65	22.3%
EBITDA Margin	6.06%	5.68%	5.37%	+31bps
Other Income	0	1	2	
Depreciation	1	3	4	
EBIT	52	78	64	
EBIT Margin	5.96%	5.57%	5.26%	
Interest / Finance Cost	1	2	2	
РВТ	51	76	62	
Тах	18	27	21	
РАТ	33	50	40	22.6%
PAT Margin	3.84%	3.53%	3.33%	+31bps

## Balance Sheet



Rs. Millions	H1FY17	FY16	FY15	FY14
Share Capital	106	106	42	42
Reserves and Surplus	312	262	253	231
Shareholders Funds	418	368	295	273
Long-term Borrowings	2	2	13	-
Long-term Provisions	11	10	7	5
Non-current liabilities	13	12	20	5
Short-term Borrowings	72	59	77	-
Trade Payables	337	293	216	148
Other Current Liabilities	59	58	72	4
Current liabilities	468	410	365	152
TOTAL - EQUITY AND LIABILITIES	899	790	680	430
Fixed Assets	29	28	30	31
Capital Work in Progress	15	3	-	-
Long-term Loans and Advances	3	4	2	2
Other Non Current Assets	7	5	3	1
Non-current assets	54	40	35	34
Trade Receivables	745	672	568	306
Cash and Cash Equivalents	91	70	49	78
Short-term Loans and Advances	0	1	23	2
Other current assets	9	7	5	10
Current assets	845	750	645	396
TOTAL - ASSETS	899	790	680	430

## Income Statement

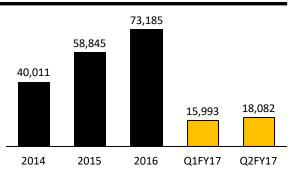


Rs. Millions	FY16	FY15	FY14
Revenue	2,534	2,458	1,475
Operating Expenses	2,237	2,227	1,306
Employee Expenses	108	80	60
Other Expenses	63	48	48
EBITDA	126	103	61
EBITDA Margin	4.98%	4.20%	4.15%
Other Income	7	6	7
Depreciation	7	10	8
EBIT	125	99	60
EBIT Margin	4.94%	4.04%	4.08%
Interest / Finance Cost	3	1	-
Exceptional Item (Gain) / Loss	-	(13)	-
PBT	122	84	60
Тах	49	27	21
PAT	73	58	39
PAT Margin	2.88%	2.35%	2.66%

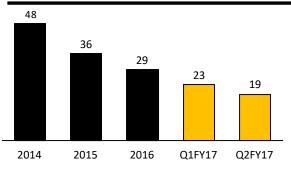
## **Operational Metrix**



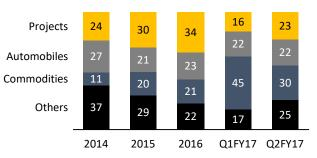
#### Twenty Feet Unit's (TEU's) Volume



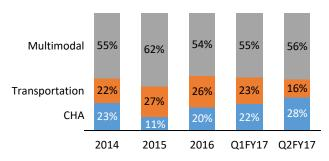
### Top 5 Customers Contribution to Revenue %



#### Industry wise Revenue Composition %



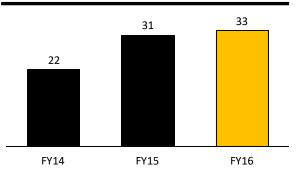
### Segment wise Revenue Composition %



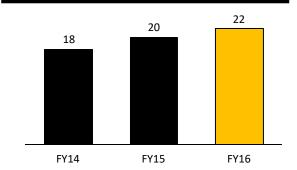


## Performance Measurement

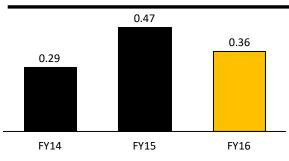
### Return on Capital Employed %



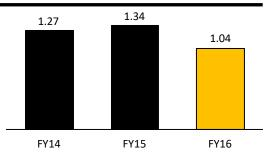
### **Return on Equity %**



#### Net Debt to Equity Ratio



#### Net Debt to EBITDA Ratio







## **Our Credentials**

## BHEL Limited



## Ported to Piraeus, Greece





## **ABB** Limited



## Ported to Montevideo, Uruguay









## HAL Limited



## 60 Dornier Aircraft Ported to Ruag, Germany









## **HI-TECH** Limited



## 300 TEU's Bio Power Plant Project Ported to Laem Chabang, Thailand















### For further information, please contact:

Company :

Investor Relations Advisors :

### Tiger Logistics(India) Limited.

CIN - L74899DL2000PLC105817 Mr. Vishal Gupta, Compliance Officer csvishal@tigerlogistics.in

### Strategic Growth Advisors Pvt. Ltd.

CIN - U74140MH2010PTC204285 Mr. Shogun Jain / Mr. Prasoon Vijay shogun.jain@sgapl.net /prasoon.vijay@sgapl.net +91 7738377756 / +91 8454098007

http://www.tigerlogistics.in/

#### www.sgapl.net